

## **GP-XS**

#### PRODUCT DESCRIPTION

• INDEXTRUT solar perforated guide. Atlantis C4-M

#### **CHARACTERISTICS**



- Perforated guide for installation of solar panels on roofs.
- Manufactured from Atlantis® C4-M-coated S280 steel.
- For outside use.
- Designed for coplanar and triangular assembly systems.
- Assembled, detachable and reusable fixing or direct fixing to roof with TAC-N, TAC-B or AUENI stitching screw options available.
- Perforations on the base for attachment using square neck DIN-603 M8 bolts.
- Perforations on sides for the attachment of articulated joints that allow mounting on structures without the need for machining.
- Grooves with internal toothing to facilitate pre-assembly and the adjustment of the elements to be attached.
- Transversal cut lines marked every 125 mm.
- Standard INDEXTRUT 41 x 41 guide measurements.
- 1.5 mm-thick galvanised steel
- Central groove compatible with INDEXTRUT accessories.

#### **APPLICATIONS/MOUNTING ACCESSORIES**



KFRSC3050 / KFRSCN3050

These are used in **triangular and coplanar steel** assembly systems as structural elements onto which solar panels can be mounted and supported as continuous profiles as well as interrupted profiles on coplanar systems.

In order to attach solar panels to the guide, one of the following assembly accessories should be used:

- KFRSC3050 / KFRSCN3050 "quick pre-assembled clamp for solar panels
   complete kit".
- 2. Reference numbers:
  - One PGSA26 / PGSN26 "single aluminium clamp for solar panels".
  - One TURXA208 "INDEXTRUT quick nut, A2 stainless steel".
  - One 6921108070 DIN-6921 M8x70 all-thread bolt.



PGSA26 / PGSN26



**TURXA208** 



6921108070



EMPXS4115



D603I08016 + D6923IM08

In order to make the lengthwise connections between guides, use the assembly accessory **EMPXS4115** "INDEXTRUT solar connector", securing the attachment with four **D603I08016** "DIN-603 bolts" and four **D6923IM08** "DIN-6923 nuts", all in A2-70 stainless steel. The perforations on the bottom of the guides facilitate quick installation.



NUXSM0841



When assembling jointed structures, made-to-measure triangles may be used. Guides should be cut at the cut marks every 125 mm. To assemble structures, use the assembly accessory NUXSM0841 "INDEXTRUT solar articulated joint", securing the attachment where necessary with two D603108016 "DIN-603 bolts" and two D6923IM08 "DIN-6923 nuts", all in A2-70 stainless steel.

Ref. **FT\_GS\_P\_GP-XS\_en** Rev: 2 **28/11/23 1** of **5** 

## Solar range/Profiles, joints, channels and connectors for supporting structure

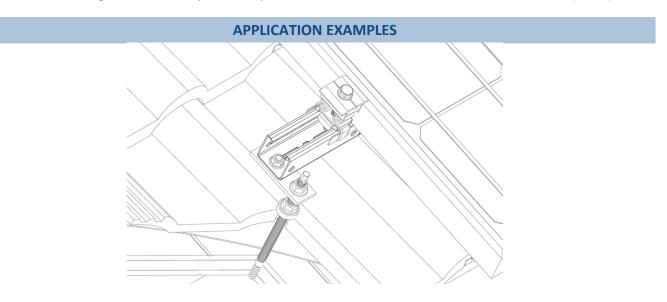




### **BASE MATERIAL/FIXING**

#### See technical data sheets:

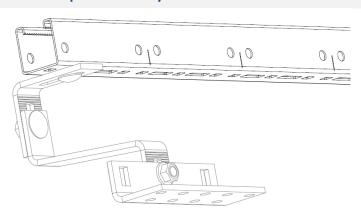
- SC-GPX Coplanar installation system with perforated steel channel Atlantis C4-M, INDEXTRUT solar (GP-XS).
- SC-GPD Coplanar installation system with perforated steel channel Atlantis C4-M, INDEXTRUT solar (GP-XS). Discontinuous channel format.
- ST-GPX Triangular installation system with perforated steel channel Atlantis C4-M, INDEXTRUT solar (GP-XS).



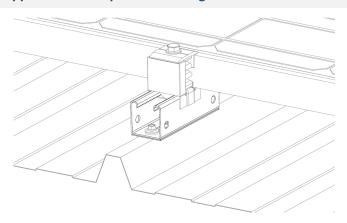
Ref. FT\_GS\_P\_GP-XS\_en Rev: 2 28/11/23 2 of 5



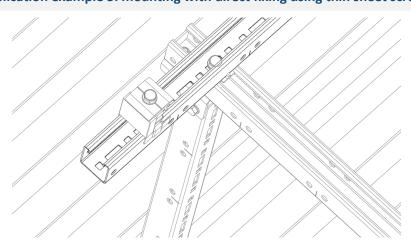
## Application example 1: assembly on double-threaded screw for wood.



## Application example 2: mounting on universal roof hook



### Application example 3: mounting with direct fixing using thin sheet screws.

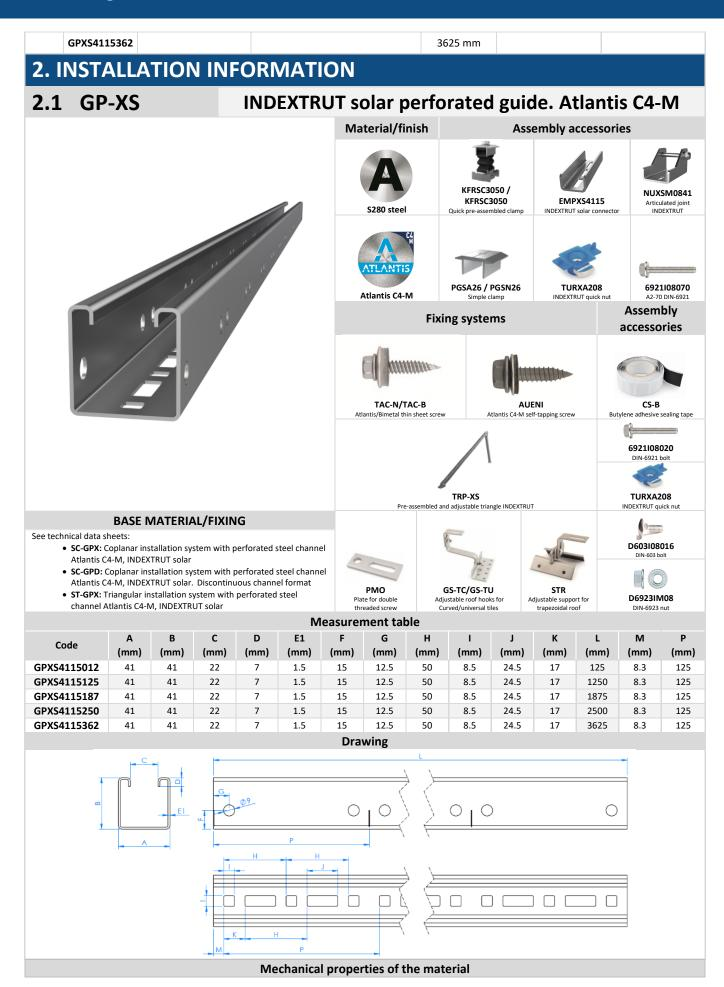


Application example 4: mounting on INDEXTRUT solar triangle.

1. RANGE									
ITEM	CODE	РНОТО	DESCRIPTION	LENGTH	MATERIAL	FINISH			
1	GPXS4115012		INDEXTRUT solar perforated guide. Atlantis C4-M	125 mm	S280 steel	ATLANTIS Atlantis C4-M			
	GPXS4115125			1250 mm					
	GPXS4115187			1875 mm					
	GPXS4115250			2500 mm					

Ref. **FT\_GS\_P\_GP-XS\_en** Rev: 2 **28/11/23 3** of **5** 





Ref. **FT\_GS\_P\_GP-XS\_en** Rev: 2 **28/11/23 4** of **5** 

# **TECHNICAL DATA SHEET:**



# **Solar range/**Profiles, joints, channels and connectors for supporting structure

	Yield strength F <sub>y 0.2</sub> (N/mm <sup>2</sup> )	Ultimate load F <sub>u</sub> (N/mm²)	Elastic modulus E (N/mm²)	Transverse elastic modulus G (N/mm²)	Linear expansion coefficient αι (μm/C°)	Specific weight p (kg/m³)
S280 steel	280	360	210,000	81,000	12	7,850

Mechanical properties of the guide rail.							
	Area S (cm²)	Moment of inertia Ix (cm4)	Moment of inertia I <sub>Y</sub> (cm <sub>4</sub> )	Section modulus Wx (cm³)	Section modulus W <sub>Y</sub> (cm³)	Linear weight W (kg/m)	
\(\frac{1}{\times}\)	2.13	4.98	6.13	2.18	2.99	1.67	
GP-XS							

Ref. **FT\_GS\_P\_GP-XS\_en** Rev: 2 **28/11/23** 5 of 5