



PCU

CHARACTERISTISTICS

- Accessories for drywall installation with CE marking.
- Easy and quick installation.
- Variety of solutions for different applications.
- Metric threaded holes improve the installation when using metric threaded rods.
- Valid for 45, 47 and 60 channels.
- Galvanized steel made.



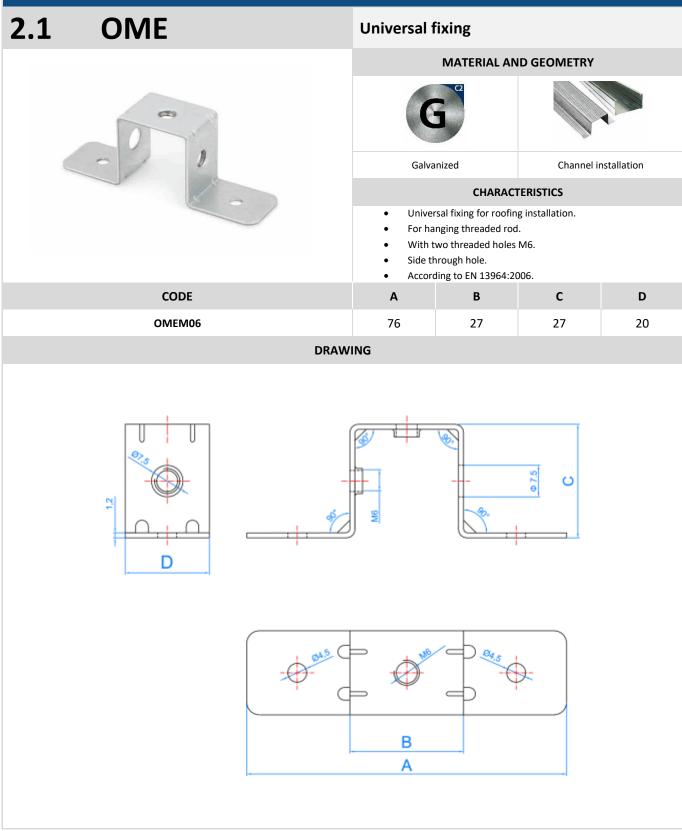


1. RANGE

I. KAIN					
ITEM	CODE	DESCRIPTION	рното	MATERIAL	COATING
1	OME	Universal fixing		Carbon steel	ZINC
2	HO-CU	Suspension bracket	C'SC	Carbon steel	Z
3	HO-CR	Suspension bracket	Contraction of the second seco	Carbon steel	ZINC
4	EMP	Connecting piece for channels		Carbon steel	ZINC
5	САВ	Trestle for profile intersection		Carbon steel	ZINC
6	MA-BM	Half pipe clamp M6 zinc plated		Steel	ZINC
7	PCU	Steel EN10142- DX51D+Z140-M- B-O	00	Zinc plated ≥5µm ISO 4042 A2J	ZINC
8	ADU	Direct "U" hook for supporting profiles on false ceilings		Carbon steel	ZINC
9	SUS	Accessory for hanging		Carbon steel	Zinc



2. INSTALLATION DATA



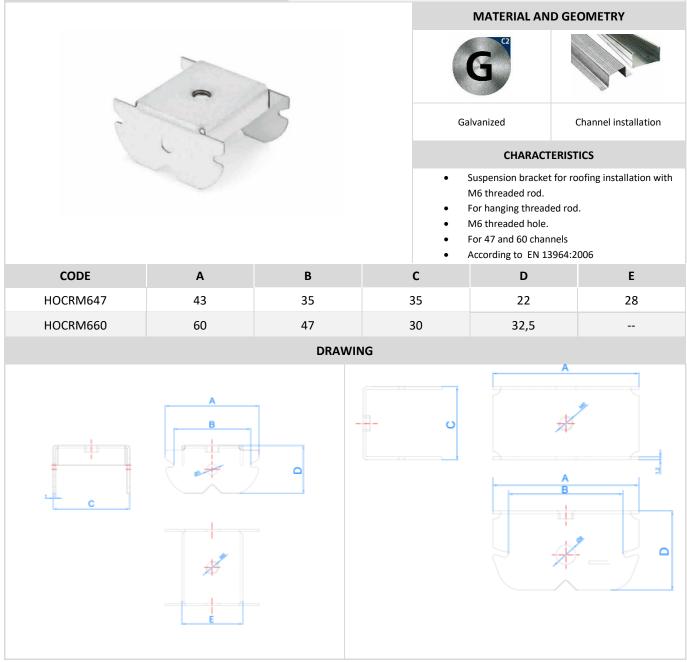


2.2 **HO-CU** Suspension bracket MATERIAL AND GEOMETRY Galvanized Channel installation 0 CHARACTERISTICS Suspension bracket for roofing installation with M6 threaded rod. For hanging threaded rod. Installation by turning the bracket. Threaded hole M6. For 47 channels. According to EN 13964:2006. CODE Α В С D Е HOCUM647 50 25 37 22 49,5 DRAWING D ш £ A



2.3 HO-CR

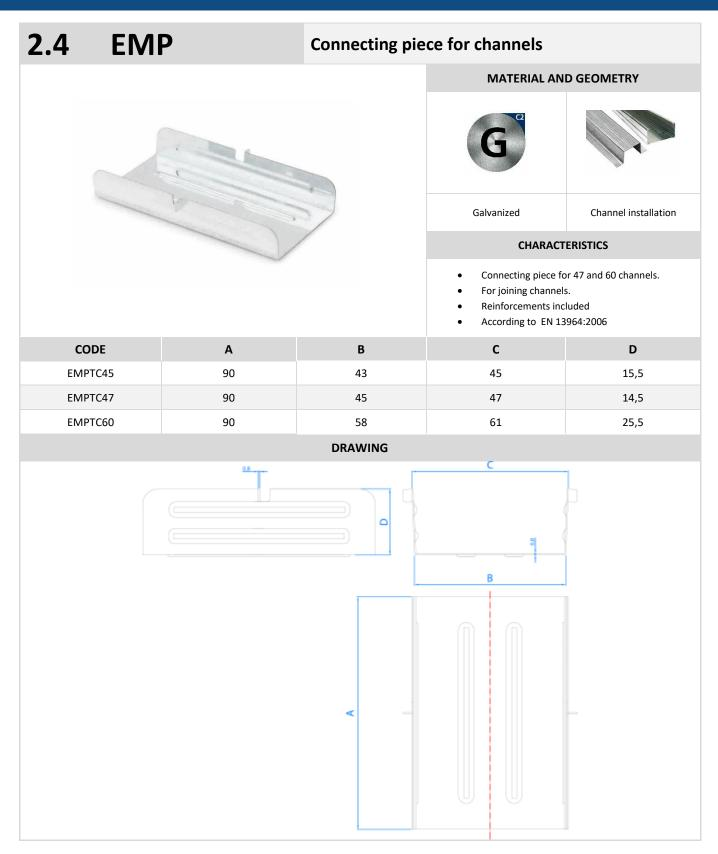
Suspension bracket



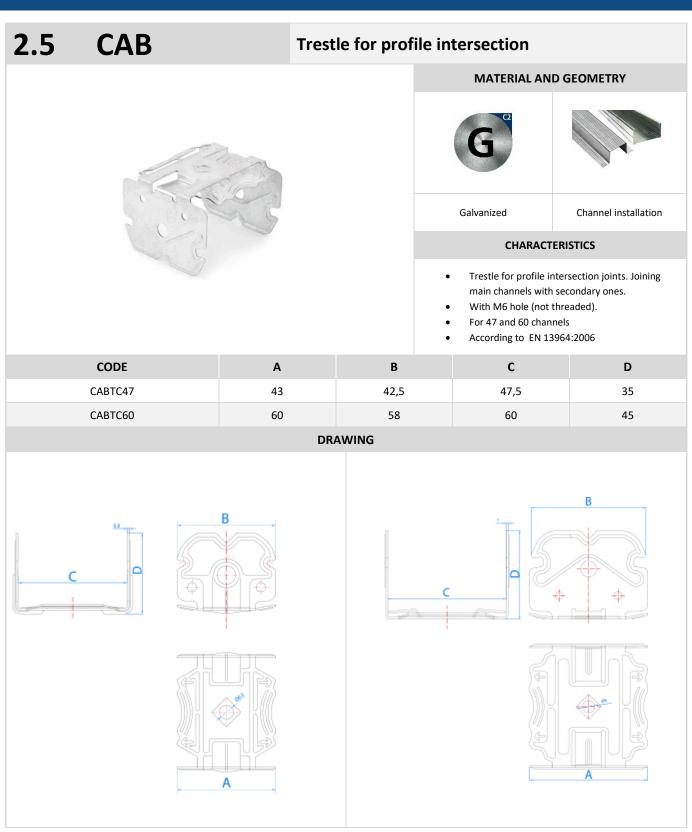
22/04/21

Rev: 4





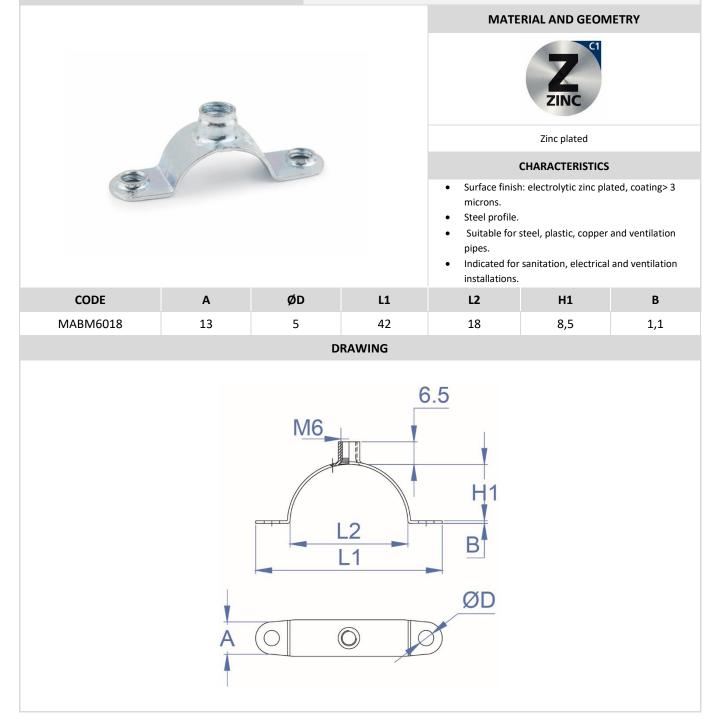




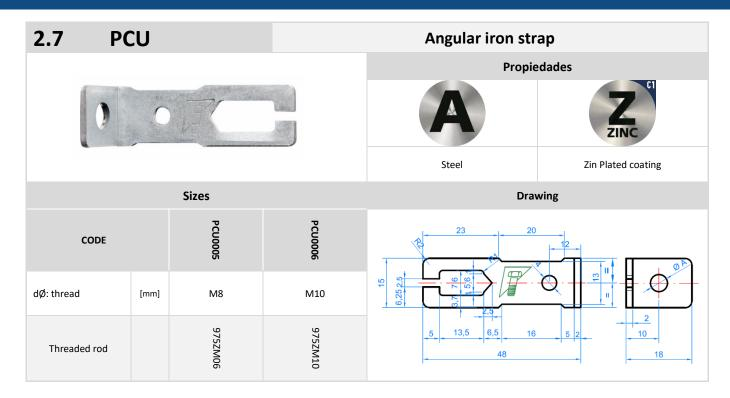


2.6 MA-BM

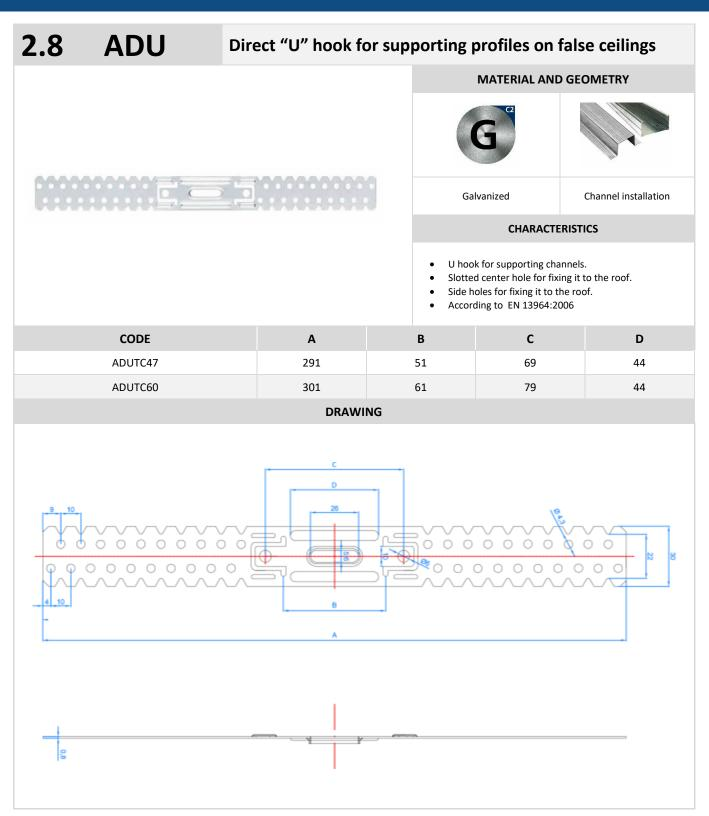
Half pipe clamp M6 zinc plated











Rev: 4



2.9	SUS	Accessor	y for h	anging				
			MATERIAL AND GEOMETRY					
			S					
	· · · · · · · · · · · · =	>	Galv	vanized	Chanr	Channel installation		
				CHARACTERISTICS				
		 Accessory for hanging channels. Several lengths. Pre-drilled holes for joining the hanger with the base material. For 47 channels. With safety pin (240, 300, 400) According to EN 13964:2006 						
	CODE		Α	В	С	D	Nº of holes	
	SUSTC47090			90	43	15	5	
	SUSTC47180			180	43	15	10	
	SUSTC47240		70	240	43	15	9	
	SUSTC47300		70	300	43	15	13	
	SUSTC47400		70	400	43	15	19	
		DRAWIN	IG					
	08	В						
Ę		•	A				^	



3. MAXIMUM RECOMMENDED LOADS

CODE	VERTICAL LOAD [kg]	HORIZONTAL LOAD [kg]
OMEM06	154	111
HOCUM647	72	
HOCRM647	106	
HOCRM660	106	
EMPTC45		
EMPTC47	-	
EMPTC60		
CABTC47	71	-
CABTC60	65	
MABM6018	70	
ADUTC47	50	
ADUTC60	50	
SUSTC47090	47	
SUSTC47180	47	-
SUSTC47240	47	
SUSTC47300	47	
SUSTC47400	47	